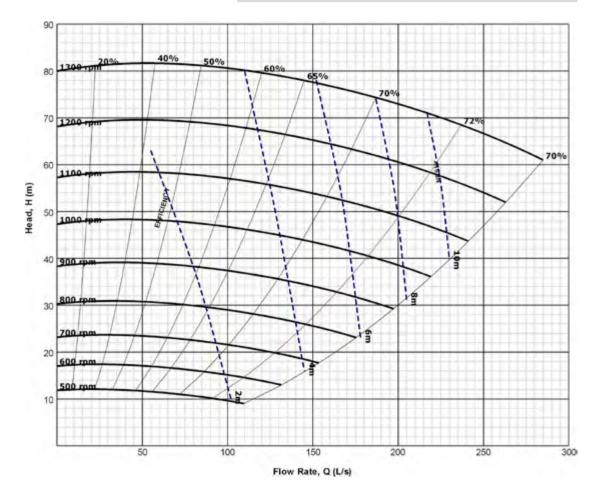
Data sheet



SS8x6-000030



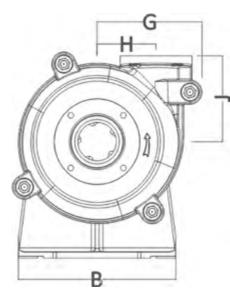
Suction	203 mm (8″)
Discharge	152 mm (6")
Maximum RPM	1300
Sealing system	Standard gland packing
Liner material	High chrome
Impeller material	High chrome
Throat bush	High chrome
Maximum motor power	120 kW
Weight-Bare shaft pump	2733 kg

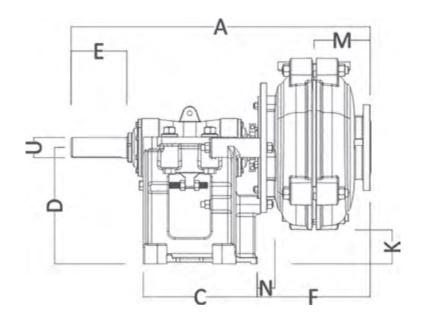


NOTE This information is for guidance/reference only. For application specific drawings and curves, please contact your nearest authorised distributor at **slurrypro.com**

SLURRYPRO®

SS8x6-000030





A	В	С	D	Е	F	G	н	
1302	622	448	457	222	557	551	318	
J	к	L	М	Ν	U	Key size	Key size	
460	0	62	292	82	80	22 x 14		

All values in millimetres (mm)