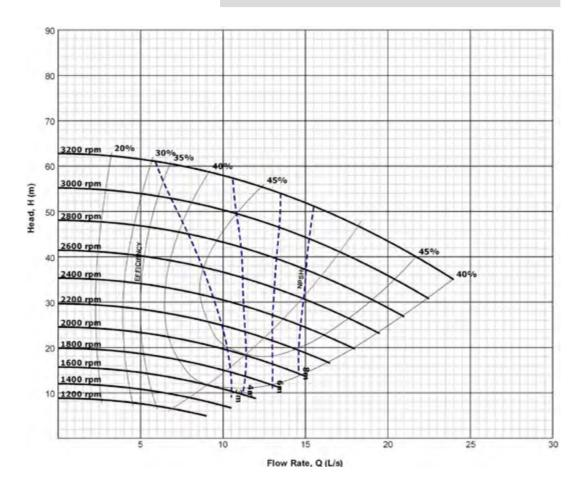
SLURRYPRO®

Silver Series SS2x1.5-01000

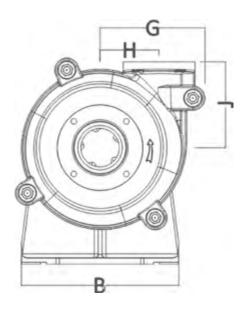


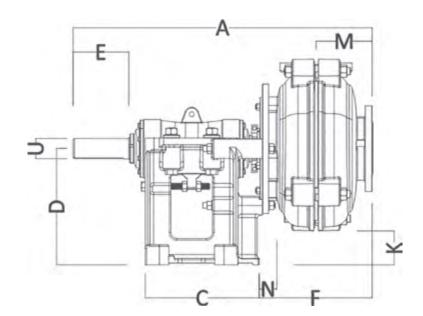
Suction	50.8 mm (2")		
Discharge	38 mm (1.5")		
Maximum RPM	3200		
Sealing system	Standard gland packing		
Liner material	High chrome		
Impeller material	High chrome		
Throat bush	N/A		
Maximum motor power	15 kW		
Weight-Bare shaft pump	156 kg		



SLURRYPRO®

Silver Series SS2x1.5-01000





Α	В	С	D	Е	F	G	н
592.07	294.89	247.9	197.1	78.99	216.92	202.95	114.05
J	K	L	M	N	U	Key size	
183.9	33.27	0	114.05	21.84	28	8 x 7	

All values in millimetres (mm)